



Radiation Safety Institute of Canada

We begin with a painful lesson ...

Good Science in Plain Language"

For unions and workers in the world's mining industries, worker exposure to radiation is a serious issue. The major concern is the presence of a radioactive gas (called "radon") in underground mines. Many hundreds of miners have died from excessive exposure to radon and its radioactive products in the world's uranium mining industry. That fact is well known and documented.

A fact not so well known is that exposure to radioactive radon gas is not limited to uranium mines. Radiation from radon is a continuing concern in the gold mining industry, especially in South Africa. It is a significant concern also for coal miners in China and for underground miners in a number of countries in Africa and elsewhere.

One of the world's worst mining disasters from radiation exposure occurred in Canada. The miners' union (United Steelworkers) estimates that up to 400 healthy uranium miners suffered long and painful lung cancer deaths from excessive radon exposure in the old Elliot Lake uranium mines of central Canada (now closed). Radiation exposure from radon has been documented as the cause of at least 221 of these deaths. Workers compensation is now approaching \$100 million.

www.radiationsafety.ca



Radiation Safety Institute of Canada

A painful lesson ... (continued)

Good Science in Plain Language*

Some years after this disaster, new, high grade uranium mines were proposed for western Canada. But Canadians had learned from experience.

Before the new mines were permitted, the independent Radiation Safety Institute of Canada took the initiative of working with Canadian federal and provincial governments, with the uranium mining companies and with labour unions in a combined effort to make certain that these new mines would be designed, operated and regulated to protect workers from exposure to radiation. The purpose of these efforts was to ensure that never again in Canada would a uranium worker suffer and die from radiation exposure in a uranium mine.

Dr Fergal Nolan, President of the Radiation Safety Institute of Canada, led the effort to promote and implement a new approach to radiation safety in Canadian uranium mining. In this workshop, he will discuss in plain language what it takes to make sure that uranium, gold and other mine workers are protected from radiation exposure. This is an introductory, non-technical workshop aimed at union leaders and worker representatives. Open and frank dialogue on the issues will be encouraged and welcomed.

www.radiationsafety.ca



Acknowledgements

Good Science in Plain Language®

Appreciation

This international workshop was prepared by the *Radiation Safety Institute of Canada* and presented in Johannesburg at the invitation of the *International Federation of Chemical, Energy and Mineworkers (ICEM)* and with the encouragement and assistance of the *National Union of Mineworkers of South Africa (NUM).*

The Radiation Safety Institute wishes to express its appreciation most particularly to Joe Drexler and his staff (ICEM) and to President Zokwana Senzeni and his staff (NUM) for their support and cooperation, and to President Leo Gerard, John Perquin and Steve Hunt (United Steelworkers, USA and Canada) and Dave Shier (Power Workers Union) for their support.

Financial Sponsors

International Federation of Chemical, Energy and Mineworkers (ICEM Geneva) National Union of Mineworkers (NUM, South Africa) United Steelworkers (USA-Canada) and Radiation Safety Institute of Canada

www.radiationsafety.ca

Page 4 of 108

W W W . R A D I A T I O N S A F E T Y . C A

Radiation Safety & the Mine Worker Part 1: Story of uranium mining in Canada -- with time for your questions and comments





RADIATION SAFETY INSTITUTE OF CANADA

GOOD SCIENCE IN PLAIN LANGUAGE"

©2009 RADIATION SAFETY INSTITUTE OF CANADA

All Rights Reserved



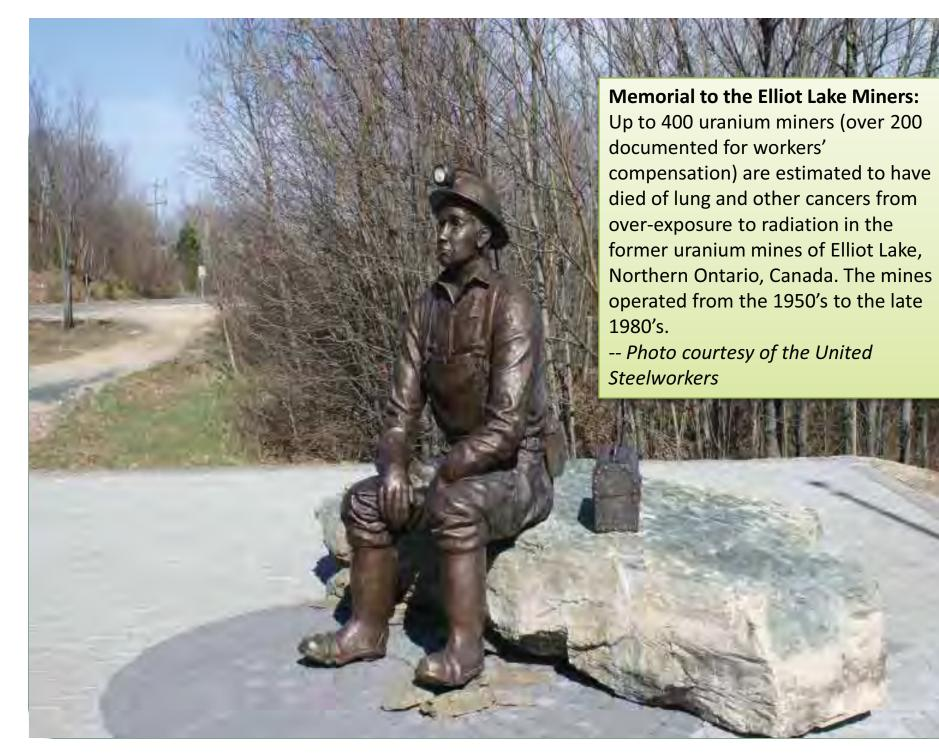
©2009 RADIATION SAFETY INSTITUTE OF CANADA

All Rights Reserved











Memorial to the Elliot Lake uranium miners

- Photo courtesy of the United Steelworkers





Memorial to the Elliot Lake uranium miners

- Photo courtesy of the United Steelworkers



W W W . R A D I A T I O N S A F E T Y . C A

Radiation Safety Institute of Canada

Founded by Canadian citizens in 1980 in response to

the sickness and deaths of Elliot Lake miners

Independent, not-for-profit, non-partisan

Good science in plain language®





RADIATION SAFETY INSTITUTE OF CANADA

GOOD SCIENCE IN PLAIN LANGUAGE"



A word about the Radiation Safety Institute ...

Good Science in Plain Language"

"Good science in plain language"®

The Radiation Safety Institute of Canada is a federally incorporated, not-for-profit organization and registered charity that is independent of industry, government and labour. The Institute's sole concern is radiation safety. It does not take sides in the debate over nuclear energy, but cooperates with all parties to promote radiation safety in workplaces of every kind, in homes and schools and in the environment.

Our aim is to protect people from undue radiation exposure wherever it occurs. We assist those who are concerned about radiation exposure by providing "good science in plain language."[®] We also provide a range of scientific, technical and educational services for workers, industry, government and the public. Our radiation dosimetry service for industry and workers is licensed, regulated and audited by the federal Canadian Nuclear Safety Commission (CNSC).

Board of Governors and Staff

Governors are chosen for good sense, practiced judgment and broad experience and are elected independently from the business, academic, legal, health care and other communities and from labour, industry and government. A highly educated and professionally qualified staff of radiation scientists, educators and other professionals conduct Institute programs and services.

Facilities

National Education Centre in Toronto, Ontario (Eastern Canada) National Laboratories in Saskatoon, Saskatchewan (Western Canada) Website: <u>www.RadiationSafety.ca</u> **Radiation Safety**

X-RAY

SAFETY

OFFICER

(XSO)

TRAINING MANUAL

stitute of Canada



Radiation Safety Institute of Canada

Example: Manuals of two of the most popular training courses National Education Centre, Toronto

COPYRIGHT MATERIAL: NOT TO BE DUPLICATED IN ANY FORM

Good Science in Plain Language"

Good Science in Plain Language*

COPYRIGHT MATERIAL: NOT TO BE DUPLICATED IN ANY FORM



RADIATION SAFETY OFFICER

(RSO-1)

TRAINING MANUAL

Good Science in Plain Language®

www.radiationsafety.ca

Page 15 of 108

©2009 RADIATION SAFETY INSTITUTE OF CANADA

All Rights Reserved



Page 16 of 108

©2009 RADIATION SAFETY INSTITUTE OF CANADA

All Rights Reserved

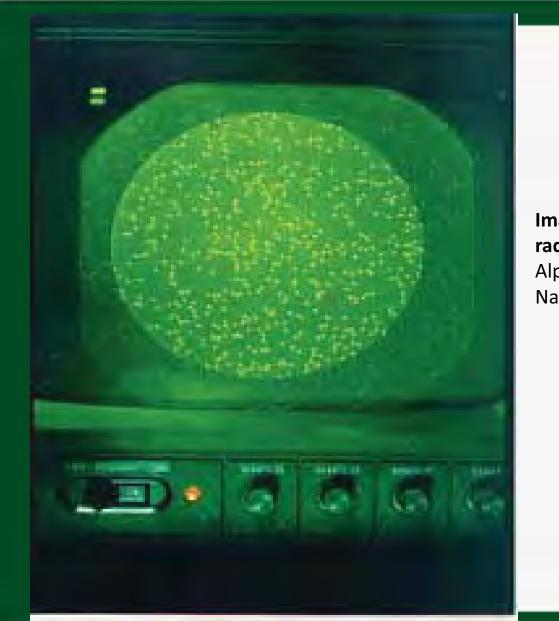


Preparation of PAD dosimeters for Canadian uranium mines

National Laboratories, Saskatoon

Page 17 of 108





Good Science in Plain Language"

Image of actual radiation impact of radioactive radon progeny Alpha track image from PAD dosimeter National Laboratories, Saskatoon


www.radiationsafety.ca

W W W. R A D I A T I O N S A F E T Y. C A

Uranium mining and milling in Canada today

Photo Gallery



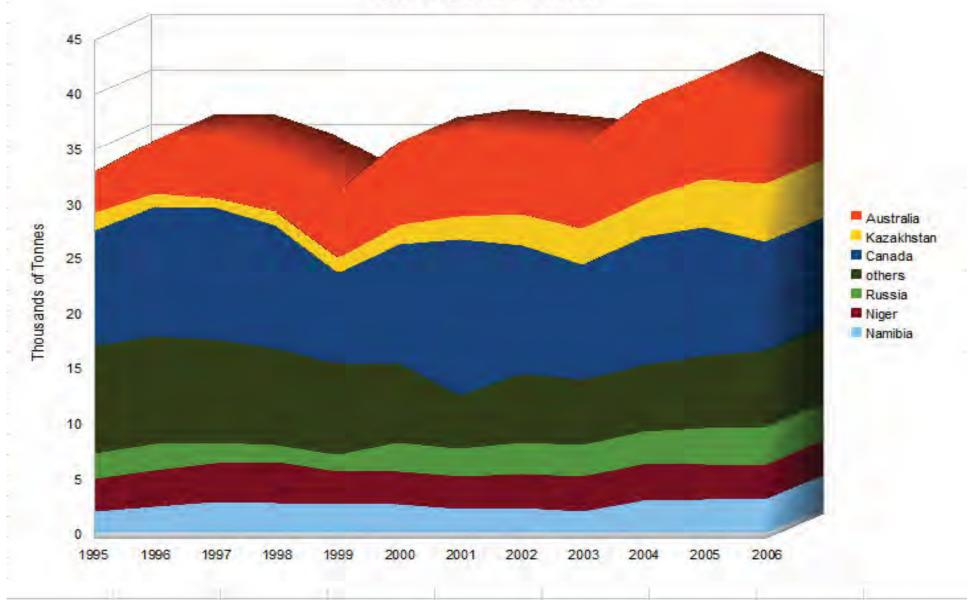


Page 19 of 108



Major Producing Countries 1995-2006

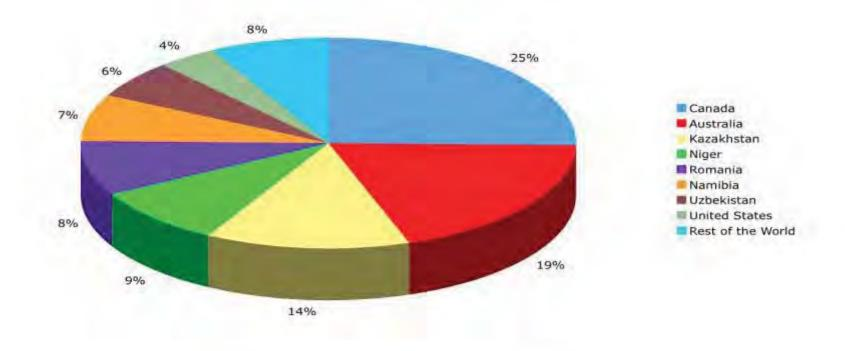
World Uranium Production





2009 Major Producing Countries

Global Distribution of Uranium Mine Production ©2009 "Ranking America" (http://rankingamerica.wordpress.com)



Data from British Geological Survey http://www.bgs.ac.uk/mineralsuk/free_downloads/home.html#WMP



Example of local wildlife in the uranium mining areas of northernSaskatchewan-- Photo Credits: AREVA Resources Canada

Good Science in Plain Language®



www.radiationsafety.ca



Another example: Local wildlife in the uranium mining areas of northernSaskatchewanPhoto Credits: AREVA Resources Canada



www.radiationsafety.ca

Page 23 of 108



- - Photo courtesy of Cameco Corporation



Rabbit Lake Located in northern Saskatchewan, Rabbit Lake is the longest producing uranium operation in Saskatchewan.

www.radiationsafety.ca



McArthur River Mine - one of the world's richest uranium ore bodies -- Photo courtesy of Cameco Corporation



Raisebore Drilling at McArthur River From the 530 metre level a pilot hole is drilled down through the orezone into the tunnel on the 640 metre level.

www.radiationsafety.ca



Cigar Lake Mine – another of the world's richest uranium ore bodies -- Photo courtesy of Cameco Corporation



Cigar Lake Underground tunnels at Cigar Lake are reinforced with concrete to ensure a safe working environment.

www.radiationsafety.ca

Page 26 of 108



Radiation Safety Institute of Canada Miner wearing PAD radon progeny dosimeter (yellow instrument on belt)

-- Photo courtesy of Cameco Corporation

Good Science in Plain Language"



Rabbit Lake Remote control scoop tram at the Rabbit Lake mine.

www.radiationsafety.ca

Page 27 of 108

©2009 RADIATION SAFETY INSTITUTE OF CANADA

All Rights Reserved



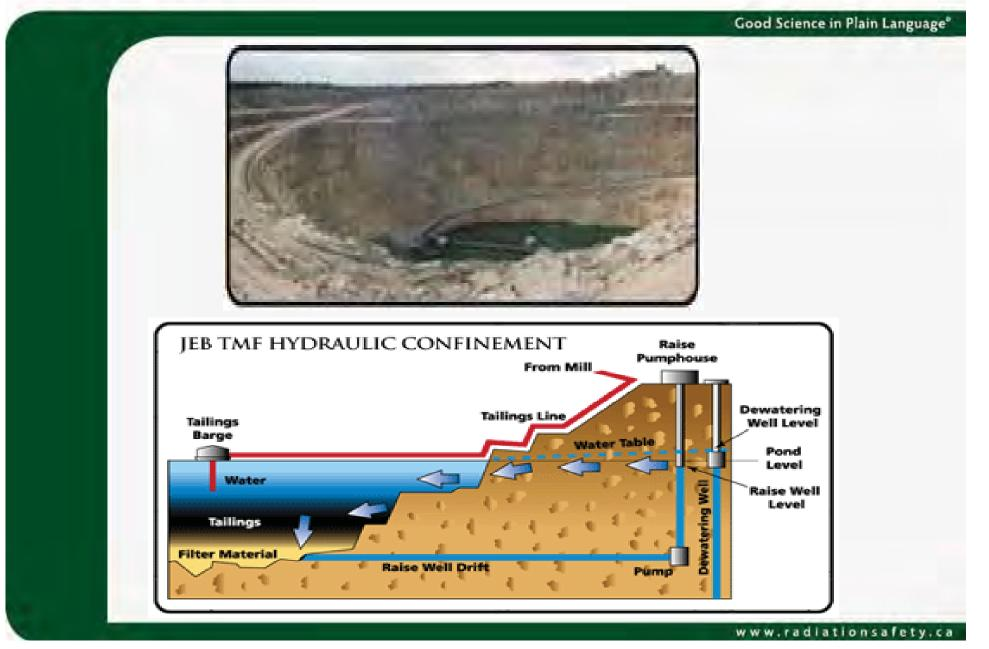
Environment: McClean Lake Mill - JEB Tailings Management controls the release of radioactive emissions and dust from mill tailings. --Photo credits: AREVA Resources Canada





Environment: Uranium tailings management

-- Photo credits: AREVA Resources Canada



Page 29 of 108



Environment: Key Lake uranium mine and mill site

-- Photo courtesy of Cameco Corporation



Key Lake Water samples are collected at Key Lake as part of the environmental management system.

www.radiationsafety.ca

Page 30 of 108



Yellowcake - the final product of uranium mining and milling -- Photo courtesy of Cameco Corporation



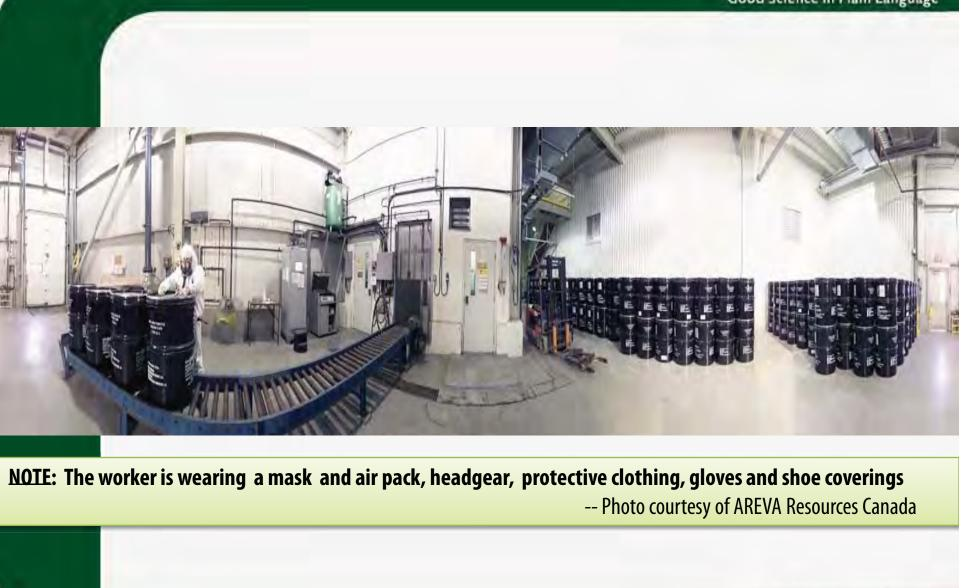
Rabbit Lake Prior to shipping, the yellowcake is packaged into special steel drums.



Preparing yellowcake for shipment to the refinery

Photo courtesy of Areva Resources Canada

Good Science in Plain Language*



www.radiationsafety.ca

Page 32 of 108



Uranium refinery, Port Hope, Ontario

-- Photo courtesy of Cameco Corporation



Port Hope Inside UF₆ plant.

www.radiationsafety.ca

Page 33 of 108



Shipping the refined fuel in secure transportation cylinders

-- Photo courtesy of Cameco Corporation



Port Hope At the Port Hope conversion facility, a UF₆ cylinder is being loaded for shipping.



Manufacturing tubes for fuel bundles for nuclear reactors

-- Photo courtesy of Cameco Corporation

Good Science in Plain Language"



Cameco Fuel Manufacturing Inc. Zirconium tubes are manufactured at the Cobourg facility.

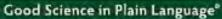
www.radiationsafety.ca

Page 35 of 108



Finished nuclear reactor fuel bundle

-- Photo courtesy of Cameco Corporation





www.radiationsafety.ca

Page 36 of 108



Final destination – a Canadian nuclear generating station

-- Photo courtesy of Cameco Corporation

Good Science in Plain Language"



Bruce Power - A Reactor Located in Ontario, Bruce Power's six operating nuclear power plants produce enough clean electricity for a city the size of Toronto. Cameco, as partner provides all fuel requirements.

www.radiationsafety.ca

Page 37 of 108



Page 38 of 108

Radiation Safety & the Mine Worker Part 2: Radiation exposure and health effects



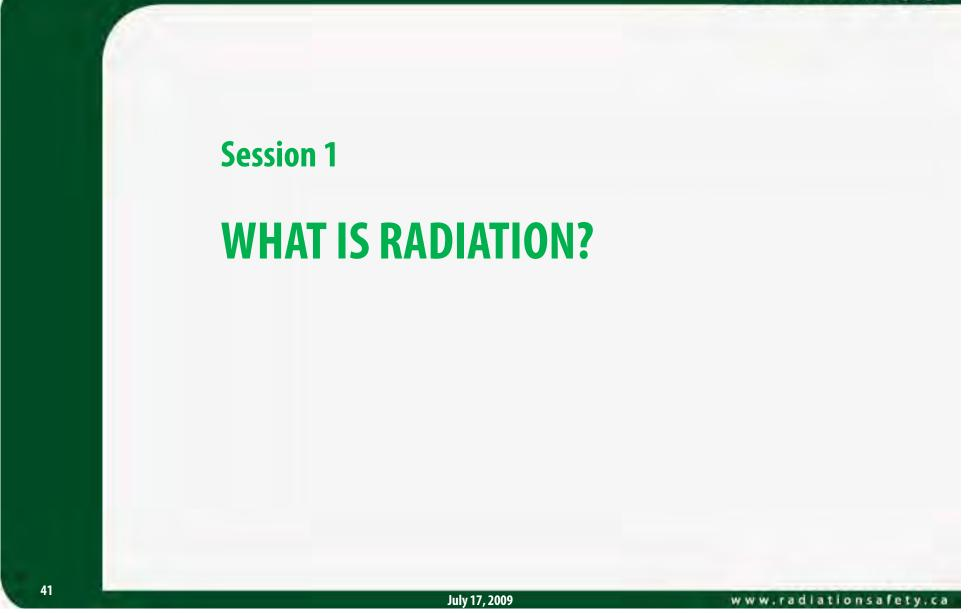


RADIATION SAFATY INSTITUTE OF CANADA

GOOD SCIENCE IN PLAIN LANGUAGE"



Good Science in Plain Language"



Page 40 of 108



What is Radiation?

Good Science in Plain Language*

Atoms!

All matter is made of atoms.

 We cannot see them, but they are the tiny particles that are the building blocks of our world.

Atoms are made of even smaller particles called protons, neutrons and electrons.

- Protons have a positive electric charge
- Electrons have a negative electric charge
- Neutrons have no charge at all.

The centre of the atom is called the nucleus.

Protons and neutrons are found in the nucleus.

Electrons are not at the centre of the atom.

- They orbit the nucleus, much like the planets orbit the sun.
- They are very tiny particles, but their negative electric charge is as strong as the proton's positive charge.

July 17, 2009

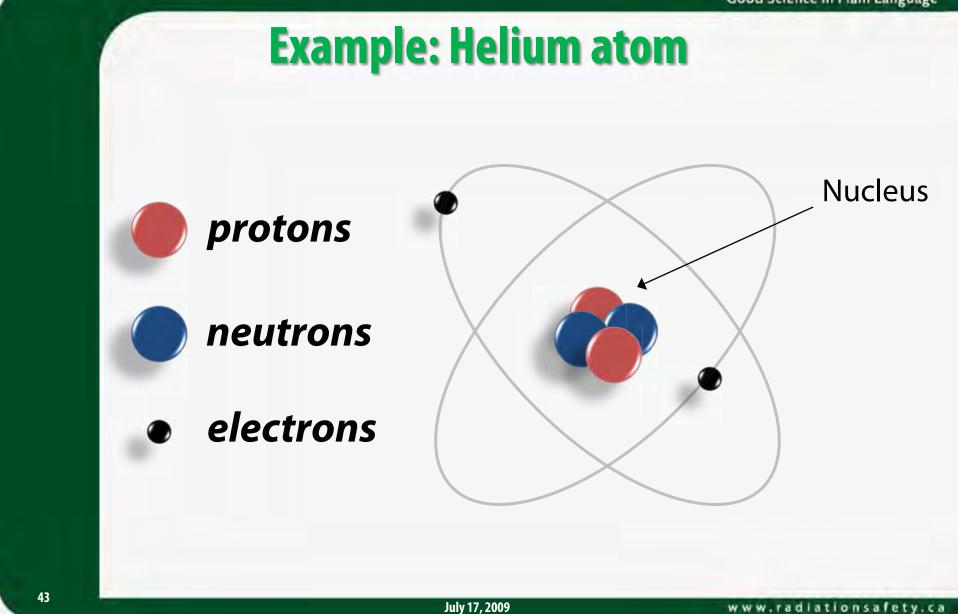
www.radiationsafety.ca

42





Good Science in Plain Language"



Page 42 of 108



What is Radiation?

Good Science in Plain Language*

Radiation

- Radiation is "stuff" that flies out of an atom
- "Stuff"? What "stuff"?
 - A particle from the nucleus (*proton, neutron*)
 - An electromagnetic *wave* of pure energy
- High speed, high energy
 - Radiation from an atom travels at a very high speed
 - Because it is travelling so fast, it has a lot of energy

July 17, 2009

www.radiationsafety.ca

44



What is Radiation?

Good Science in Plain Language*

"Radioactive"

The atoms of most elements are stable:

- Stable atoms do not suddenly change into some other kind of atom— *for example*:
 - Stable gold atoms do not suddenly turn into silver atoms they are always gold atoms
 - Stable iron atoms do not suddenly turn into copper atoms they are always iron atoms

However - some elements are *not* stable:

- In an instant, their atoms change into other kinds of atoms to make an entirely different element!
 - Not all of them at once but change is happening constantly
 - It's called "decay"
- When an unstable atom changes, *it gives off a tiny burst of radiation*.
 - That is why it is called "radio" "active"

Uranium is radioactive - an element with unstable atoms

- Uranium atoms are at the beginning of a radioactive decay chain of billions of years
- Chain ends eventually in common *lead*, a non-radioactive element made of stable atoms

July 17, 2009

www.radiationsafety.ca

45





Good Science in Plain Language*



Some radioactive materials are more active than others

- It is important to know how *active* they are
- How much *radioactivity*?

How do we find out?

We measure the activity with special instruments

Unit of measurement:

Becquerel (Bq) - in honor of French scientist, Henri Becquerel

Examples:

- 1 Bq = 1 radioactive decay/change per second
- 100 Bq = 100 radioactive decays/changes per second
- 1,000 Bq = 1,000 radioactive decays/changes per second

July 17, 2009

www.radiationsafety.ca

46



What is Radiation?

Good Science in Plain Language*

Remember...

Radioactive material:

- *Always* radioactive radiation from it cannot be slowed down, speeded up or stopped
- Radiation from the material continues until it completely decays and ceases to exist
 Example:
 - Uranium is *always* radioactive
 - In four and a half billion years half will have changed
 - *In another four and a half billion* half of the remainder and so on *by halves*
 - Called *"half-life"* of a radioactive material
 - Some half-lives take only seconds in highly radioactive elements

Radiation machines (X-ray, CT Scans):

- Machines are not radioactive
 - Emit radiation only when switched on
 - Radiation stops when machine is switched off
 - Machine requires electricity to produce radiation

July 17, 2009

www.radiationsafety.ca

47





Good Science in Plain Language*

Four kinds of radiation

1. Alpha radiation:

Very serious radiation hazard for miners

- Hundreds have died of lung cancer from alpha radiation in Canada, USA and other countries
- Source: radon and its radioactive products

Present everywhere because uranium and its decay product, radon gas are everywhere

- Can be a high risk in underground in mines confined spaces
- Also in homes, schools, buildings, service vaults, service tunnels, warehouses, etc

Gets into the body only through breathing

- Heavy *particle* from the nucleus of a very heavy radioactive atom (e.g. uranium, radon)
- Loses energy very quickly stops after a few centimetres in air
- Can be stopped by paper ! or the dead outer layer of human skin!

July 17, 2009

www.radiationsafety.ca

48



What is Radiation?

Good Science in Plain Language*

2. Beta radiation

- Very small, very light *particle* from the nucleus can travel about two metres in air
- Can penetrate through the dead layer of skin on our bodies and reach the live skin underneath.
- Can be stopped by plywood !- or even a sheet of plastic!

3. Gamma radiation (gamma rays):

- Very high energy electromagnetic waves from the nucleus of the atom
- Gamma rays are very penetrating:
 - If thick enough, lead can stop most of it, but not completely
- Can easily travel through our bodies
- Some will hit tissue and can cause damage

4. X-ray radiation:

- High energy electromagnetic waves produced by *special machines*
- Like gamma rays, x-rays are very penetrating we can never completely stop them
 - Dense materials, like lead, reduce the number of x-rays that will reach our bodies.
- Can easily travel through our bodies
- Some will hit tissue and can cause damage

July 17, 2009

www.radiationsafety.ca

49



Good Science in Plain Language®

Session 2 EXPOSURE TO RADIATION

July 17, 2009

www.radiationsafety.ca

Page 49 of 108



Good Science in Plain Language®



Source of radiation is *inside* your body

- Example: banana
 - Contains small amount of a radioactive form of Potassium (Potassium 40) Emits radiation internally while it is *inside your body*
- Example: medical diagnosis
 - Radioactive material is injected *into your body* to assist in diagnosis radioactive iodine into your thyroid gland
- Example: radon gas in a mine
 - Radioactive particles from the decay of radon gas are breathed into your lungs *inside your body*. They are called "radon progeny" ("children of radon")
 - Radon progeny atoms: short half-lives decay quickly with bursts of radiation
 - The cells of your lungs are exposed to this internal radiation

July 17, 2009

www.radiationsafety.ca

51



Good Science in Plain Language*

External exposure

Source of radiation is *outside* your body

- Example: Medical or dental X-ray
 - exposure from a medical machine
- Example: Industry:
 - non-destructive testing of materials exposure from industrial X-ray machines
- Example: Underground mine
 - exposure to gamma radiation from radioactive ores
- Example: Radioactive wastes
 - exposure to gamma radiation from wastes

Exposure to radiation does not mean you become radioactive!

July 17, 2009

www.radiationsafety.ca

52



Good Science in Plain Language"

Radiation in nature ("background radiation")

Cosmic radiation:

- Space is a vast ocean of radiation many kinds, including gamma rays
- Most stopped by Earth's atmosphere protective shield
- Some radiation does get through sunburn, skin cancers (UVA, UVB)
- Major concern for astronauts, airline crews, frequent business fliers

Radiation from planet Earth:

- Planet Earth: many kinds of natural radioactive materials
 - underground and on the surface in soil and water
 - Potassium-40, carbon-14, uranium, thorium, radon, radon progeny
- We are exposed to some radiation every day emitted by these materials

July 17, 2009

www.radiationsafety.ca

53



Good Science in Plain Language"

Radiation in nature ("background radiation")

Our food:

- Radioactive materials in the soil are absorbed in the nutrients and minerals taken up by the plants and animals we use for food.
- When we eat the food, we consume the radioactive atoms which become an *internal* source of radiation.
- Potassium-40, which is contained in bananas, and carbon-14, which is contained in all plant and animal matter, are two examples of radioactive atoms found in foods.

July 17, 2009

www.radiationsafety.ca

54



Good Science in Plain Language*

Radiation in nature ("background radiation")

Will it harm me?

- All radiation exposure carries *risk* of harm
- We can't eliminate background radiation
- Radiation exposure from nature is so low not usually a concern
- Scientific consensus:
 - "There is no evidence of increased cancer risk at natural background levels" (Health Canada, *Safety Code 29*)

Exceptions: workplace exposure

- Radon: underground workers (mines, tunnels), enclosed spaces in homes, buildings, warehouses
- Cosmic radiation: aircrews, frequent fliers, astronauts, outdoor workers

July 17, 2009

www.radiationsafety.ca

55



Good Science in Plain Language®

Session 3 HEALTH EFFECTS OF EXPOSURE TO RADIATION 56

July 17, 2009

www.radiationsafety.ca

Page 55 of 108



Effects on my health

Good Science in Plain Language"

Ionizing radiation

- Enough energy to change the structure of atoms in my body
 - Alpha radiation
 - Beta radiation
 - Gamma radiation
 - X-ray radiation

Non-ionizing radiation

- Not enough energy to change the structure of atoms in my body
 - Radio waves
 - Microwaves
 - Infrared (e.g., the heat from a fire)
 - Visible light

July 17, 2009

www.radiationsafety.ca

57





Good Science in Plain Language*

How can radiation change my body?

Role of DNA:

- DNA is the "blueprint" of the body: it contains all the genetic information.
- My DNA dictates
 - What each cell in my body is for (lung, heart, brain, hand, foot, finger, finger nail, etc),
 - What each cell is to do: when it is to start growing and stop growing; when it is to reproduce and how often, etc.

Damage to DNA:

- High energy **ionizing** radiation can damage my DNA
- If the DNA molecule is damaged in my body, the effect could be that before it reaches a mature state, the damaged cell reproduces many similar cells.
- The result is a growth of cells with no beneficial function in the body.
- This kind of growth is a called a tumour.
- If the tumour invades other tissues in the body, it is called a **cancer**.

July 17, 2009

www.radiationsafety.ca

58





Good Science in Plain Language*

Chronic exposure to low radiation levels Cancer

Example: Canadian uranium miners

- In the old (unreformed) industry: excessive exposure to radon gas and radon progeny
- Lead time for health effect: 5 to 15 years exposure
- Result: 221 documented deaths and estimated 400 actual deaths from lung and associated cancers

Acute exposure to high radiation levels Sickness, visible injuries, death

Examples:

- + 250 mSv radiation dose: lethargy, nausea, vomiting, diarrhea
- + 2000 mSv radiation dose: death

July 17, 2009

www.radiationsafety.ca

59



Effects on my health

Good Science in Plain Language"

Scientific studies

- Based on Atomic bomb survivors and others ongoing international studies
- Example: Canadian uranium miners
 - Ontario Ministry of Labour: Dr Jan Mueller, et al
 - Most significant study for Canada

International Commission on Radiological Protection (ICRP)

- Foremost scientific authority on health effects of ionizing radiation.
- Independent advisory group of scientific experts in radiation science and protection.
- Reviews existing and new scientific information on the health effects of radiation exposure
- Makes recommendations to national authorities on radiation dose limits.
- Most countries adopt the recommendations of the ICRP in national regulations

July 17, 2009

www.radiationsafety.ca

60



Good Science in Plain Language®

Session 4 PROTECTING MINE WORKERS FROM RADIATION

July 17, 2009

www.radiationsafety.ca

Page 60 of 108



Good Science in Plain Language"

Employer's obligations

Obligation 1: Obey the law and the regulations

- Government legal dose limits for workers
 - Annual maximum radiation dose limit and five-year maximum dose limit
 - Based on ICRP recommendations for worker dose limits
 - Note: Governments are sometimes slow to act on ICRP advice

Obligation 2: Implement and maintain the ALARA principle

- International standard of practice:
 - Employers must keep worker radiation doses *as low as reasonably achievable* (ALARA)
 - **Real goal**: radiation doses must be kept as far below the legal limit as is reasonable for the workplace

Unacceptable goal: to be at (orjust below) the legal dose limit

July 17, 2009

www.radiationsafety.ca

Page 61 of 108

62



Good Science in Plain Language*

Instance: South Africa

National Nuclear Regulator (NNR):

"Over the past few years, there has been a continuous downward trend in the number of workers exposed to [radiation] doses higher than regulatory limits as a result of mining operations.

During the previous financial year, over-exposure stood at <u>8 workers</u>. The number of over-exposed individuals for the <u>year</u> <u>under review is 2</u>. The facility in question was directed by the Regulator to discontinue operations until corrective actions were taken.

While there was a decrease in over-exposures, it is not acceptable that there are still workers exposed to radiation above the regulatory limits.

The NNR will continue enforcing standards and regulations to ensure that no over-exposures occur in facilities under authorization."

-- Annual Report 2006-7, Dept of Minerals and Energy.

Also reported for the same year:

- NNR ordered two mines to halt operations for non-compliance with regulations
- REASON: high radiation exposure of mine workers to radon
- Mines allowed to re-start in same year once in compliance with NNR regulations

July 17, 2009

www.radiationsafety.ca



Good Science in Plain Language"

Some questions that come to mind

- Where is the ALARA principle in this report?
- What are the regulations?
- Are they adequate for worker protection?
- What was the source of radiation exposure in the cases above? Radon? Something else?
- What changes were made by the companies to allow them to re-open?
- Are company safety personnel professionally trained in radiation safety?
- How much radiation exposure are miners getting? Are the statistics reliable?
- Are miners individually monitored for exposure?
- Are miners given their exposure results?
- Are the results explained to them?
- Is there a national dose registry for recording the radiation doses of all exposed workers in South Africa in all workplaces?
- Are workers trained in radiation safety?
- Do they know how to protect themselves from unnecessary exposure?
- Is worker training required by law?

July 17, 2009

www.radiationsafety.ca

64



Good Science in Plain Language"

Implications of ALARA

- Principles in practice: time, distance and shielding
- Design of the mine and mill
- Radiation safety culture
- Safe disposal of radioactive wastes
- Sound government regulation with effective implementation
- Public and community safety

July 17, 2009

www.radiationsafety.ca

65



Good Science in Plain Language"

Three principles

1. **Time:**

• To lessen amount of energy absorbed by your body, limit the time you spend near a radiation source

2. **Distance:**

- Keep your distance from the radiation you don't have to move far!
- The closer you are, the more exposure you get
- The further away you are, the less exposure
- Example: heat from a fire

3. Shielding:

- Shield yourself from the radiation
- Use the appropriate material for the kind of radiation present

Three Principles apply to:

- Employers:
 - in radiation protection systems and practices for workers
- Workers
 - in protecting themselves and their co-workers

July 17, 2009

www.radiationsafety.ca

66



Good Science in Plain Language"

MINE AND MILL:

Incorporate radiation safety into the design

Don't leave it until later! It may be too late!

For example:

- Systems and procedures to control radioactive dust
- Ventilation systems to lower amount of radon gas
- Continuous workplace monitoring system for radon
- Alarm system to warn workers of high radon gas levels
- Etc.

www.radiationsafety.ca



67



Good Science in Plain Language"

Culture of radiation safety means -

An informed company management and staff:

- Awareness education; RSO training managers, supervisors, technical staff
 Informed mine workers:
- Awareness education for workers and RSO training for labour representatives

Radiation safety hygiene

- Protective clothing, gloves, hard hats, boots, "booties"
- Respirators (special conditions)
- Good housekeeping (radiation hygiene) practices in the workplace

Personal, individual radiation dosimetry

- Gamma radiation dosimetry
- Radon progeny dosimetry
- Radon gas dosimetry (if high levels and volumes require)
- Long-lived radioactive dust dosimetry (LLRD)

July 17, 2009

www.radiationsafety.ca

68



Good Science in Plain Language



www.radiationsafety.ca

Page 68 of 108





Good Science in Plain Language"

Radiation dose limits

ICRP Recommendations

Effective dose:

Radiation worker

20 mSv per year

(average over 5 years)

1 mSv per year

Public

Equivalent dose:

- Lens of the eye
- Skin
- Hands and feet

150 mSv per year 500 mSv per year 500 mSv per year 15 mSv per year50 mSv per year

International agreement:

ICRP recommended dose limits are the legislated standard in most countries, including Canada (*Nuclear Safety and Control Act 1997*) and South Africa (*National Nuclear Regulator Act 1999*).

July 17, 2009

www.radiationsafety.ca





Good Science in Plain Language"

National regulations (Example: Canada)

Nuclear energy worker, including a pregnant nuclear energy worker

(a) One-year dosimetry period	Maximum	50 mSv
(b) Five-year dosimetry period	Maximum	100 mSv

Pregnant nuclear energy worker

Balance of the pregnancy (months)Maximum4 mSv

A person who is not a nuclear energy worker
 One calendar year
 Maximum

1mSv

71

July 17, 2009

www.radiationsafety.ca





Good Science in Plain Language*

Why is the dose limit so much higher for radiation/nuclear energy workers?

ICRP radiation protection philosophy:

- All occupations carry some risk to a worker's health
- Compare occupations with similar health risks
- Goal: risk faced by radiation workers should be no greater than risk faced by other workers.
- Set radiation dose accordingly
- Result: major revision of radiation dose limits published in ICRP Bulletin 60 in 1990 (drop from 50 mSv annually to 20 mSv annually)
- Major effect on uranium mining regulations and practice in Canada



July 17, 2009

www.radiationsafety.ca





Good Science in Plain Language*



"Radiation worker" and "Nuclear energy worker" ("NEW")

- Legally required designation when a worker is likely to receive a radiation dose of more than 1 mSv in one year
- Employer required by law to inform these workers of the risks of working with radiation and to outline radiation risks for the workers
- Worker required by law to acknowledge and to accept those risks as a condition of employment as a "radiation worker" or "NEW"
- Employers and workers: regulatory controls over work practices and radiation safety procedures more strict than for public
- Purpose: to ensure that the radiation dose the radiation worker receives is kept below the regulated limits.



73





Radiation Protection Regulations Subject areas (Example: Canada)

Obligations of Licensees [Employers] and Nuclear Energy Workers

- Administration of Nuclear Substance for Medical Purposes
- Radiation Protection Program
- Ascertainment and Recording of Doses
- Action Levels
- Provision of Information
- Requirement to Use Licensed Dosimetry Service
- Collection of Personal Information
- Nuclear Energy Workers
- Pregnant Nuclear Energy Workers

July 17, 2009

www.radiationsafety.ca

74





Radiation Protection Regulations

(Example: Canada - continued)

Radiation Dose Limits

- Interpretation
- Effective Dose Limits
- Equivalent Dose Limits
- Emergencies
- When Dose Limit Exceeded
- Authorization of Return to Work

Dosimetry Services

- Application for Licence to Operate
- Obligations of Licensees

July 17, 2009

www.radiationsafety.ca

75





Radiation Protection Regulations (Example: Canada - continued)

Labeling And Signs

- Labeling of Containers and Devices
- Posting of Signs at Boundaries and Points of Access
- Use of Radiation Warning Symbol
- Frivolous Posting of Signs

Records to be kept by licensees Transitional provision Coming into force

Schedule 1 : Organ or Tissue Weighting Factors Schedule 2 : Radiation Weighting Factors Schedule 3 : Radiation Warning Symbol

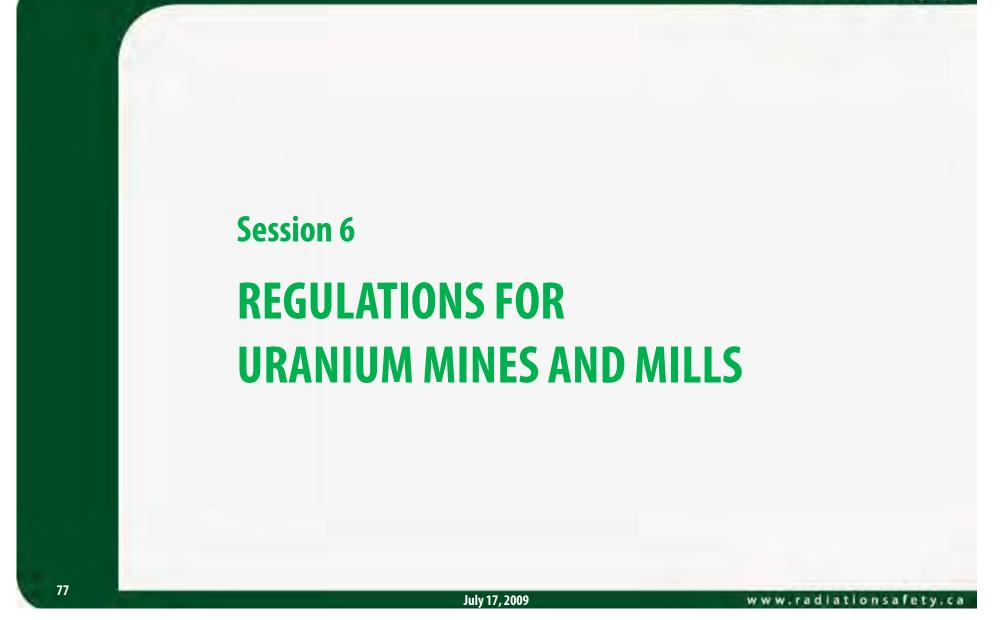
July 17, 2009

www.radiationsafety.ca

Page 75 of 108

76





Page 76 of 108



Uranium Mine Regulations

Good Science in Plain Language"

Uranium Mines and Mills Regulations (Example: Canada)

Licence Applications

- General Requirements
- Requirement for Code of Practice
- Licence to Prepare Site and Construct
- Licence to Operate
- Licence to Decommission
- Licence to Abandon

July 17, 2009

www.radiationsafety.ca

78



Uranium Mine Regulations

Good Science in Plain Language"

Uranium Mines and Mills Regulations

(Example: Canada - continued)

Obligations of Licensees [Employers]

- Posting of Code of Practice
- Operating Procedures
- Ventilation Systems
- Malfunction of Ventilation System
- Use of Respirators
- Gamma Radiation
- Training Program

Records to be kept and made available

79

July 17, 2009

www.radiationsafety.ca



Uranium Mine Regulations

Good Science in Plain Language"

ALARA again!

Code of Practice

Action levels on worker exposure

REQUIREMENT FOR CODE OF PRACTICE

4. (1) In this section, "action level" means a specific dose of radiation or other parameter that, if reached, *may indicate a loss of control of part of a licensee's radiation protection program or environmental protection program,* **and triggers a requirement for specific action to be taken.**

POSTING OF CODE OF PRACTICE

9. Every licensee shall post a copy of the code of practice referred to in the licence at a location within the uranium mine or mill *that is accessible to all workers and where it is most likely to come to their attention.*



www.radiationsafety.ca

80



Session 7 REGULATIONS IN PRACTICE



July 17, 2009

www.radiationsafety.ca

Page 80 of 108



Example: Regulations in practice – Action Plans

Good Science in Plain Language®

2. ACTION LEVELS

2.1 WEEKLY INDICATOR - The first action level is an unplanned weekly estimated effective dose greater than 1.0 mSv. This will be assessed with engineering monitoring data because the reporting periods for official dosimetry are monthly or quarterly.

2.2 QUARTERLY INDICATOR - The second action level is an unplanned cuarterly radiation dose greater than 5.0 mSv effective dose. Estimates of the cuarterly radiation dose will be based on the official dosimetry results.

2.3 ACTIONS REQUIRED - The following actions will be taken if an action level has been reached:

- a) an investigation will be conducted into the cause of the worker reaching the action level;
- b) take corrective action when reasonably practicable, to restore the effectiveness of the radiation safety program; and
- c) notify the CNSC and Saskatchewan Labour on the first working day after becoming aware of the occurrence.

82

July 17, 2009

www.radiationsafety.ca



Example: Regulations in practice – Action Plans

Good Science in Plain Language"

No.	Gamma Range	Protective Actions
1.	$\leq 15 \mu$ Sv/h	1. Continue normal operations
2:	16 to 24 μSv/h	 If higher than normal level for the area, investigate to determine cause and take corrective action when reasonable practicable If higher than normal level for the area, notify area Foreman and Radiation Specialist or designates.
3.	25 to 100 μSv/h	 Monitor prior to working in area, daily if a routine work area. Post radiation warning signs. Radiation work permit required for areas greater than 50 µSv/h if the worker will be in the area greater than 15 minutes (Confined work locations must have at RWP no matter the time duration). If higher than normal level for the area, investigate to determine cause and take corrective action when reasonably practicable Notify as per 2.2 and Mine General Foreman and Sr Coordinator, Radiation Safety or designates.
4	> 100 µSv/h	 As per 3.1 to 3.4 Use of DRD is mandatory. Notify as per 3.5 and the General and Mill Manager, and the Manager Regulatory Compliance or designates, immediately with follow-up in writing. Notify the Senior Health Physicist (Corporate), CNSC, and Sast Labour of the occurrence within 72 hours and in the monthly monitoring report.

Page 82 of 108

83



Example: Regulations in practice – Action Plans

Good Science in Plain Language"

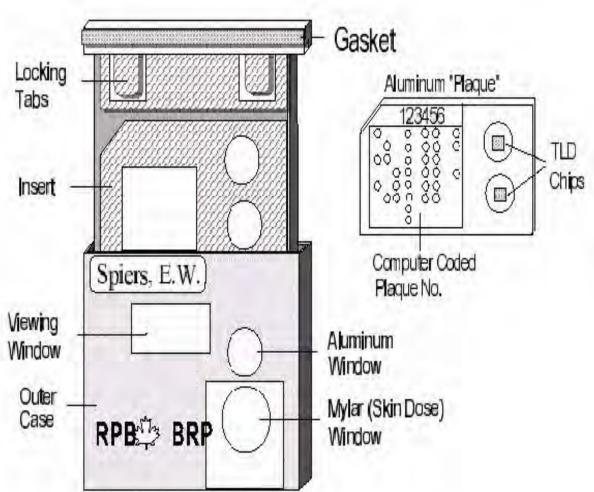
No.	Gamma Range	Protective A	ctions
1.	≥ 50 µSv/d	 Worker signs supervisor's log book in result, where exposure occurred, and The results from the logbook are rep management meeting by the department 	d work that was performed. orted at the daily site
2	≥ 200 µSv/d	 Leave the area. Notify department General Foreman Radiation Safety or designates with work being performed. 	
3.	≥ 200 µSv during the week	 Worker's supervisor to submit work p Specialist, or designate, how the work be kept under 400µSv for the remained Notify department superintendent an Environment and Radiation or design describe work being performed. 	rker's total gamma dose will der of the work week. d the Coordinator,
4.	≌ 400 µSv/wk	 Notify the General and Mine Manage Regulatory Compliance or designates in writing. Notify the Semior Health Physicist (C. Labour of the occurrence within 72 h monitoring report. 	s, immediately, with follow-up prporate), CNSC and Sask.

84

©2009 RADIATION SAFETY INSTITUTE OF CANADA







Gamma radiation dosimeter (TLD)


Courtesy of National Dosimetry Service, Radiation Protection Bureau (RPB),

Health Canada, Ottawa, Ontario

www.radiationsafety.ca

Page 84 of 108






www.radiationsafety.ca

Page 85 of 108





Radiation Safety Institute of Canada



Example: Regulations in practice – Action Plans

		ISTRATI Progeny	VE LEVELS:
No.	WL Range	Prism Light Indicator	Protective Actions
٦.	s 0.1	Green	1. Continue normal operations.
2	0.11 to 0.25	Green/ Amber	 Investigate cause and take corrective action when reasonably practicable If condition persists > 4 h, Rad Tech & Vent Tech investigate and take corrective action when reasonably practicable If condition persists > 24 h, rope off area, post amborne radiation warning sign, and radiation work permit required. Notify Mine Foreman and Radiation Specialist or designates (after 24 h problem).
3.	0.26 to 0.50	Amber	 Investigate cause and take corrective action when reasonably practicable. If condition persists > 2 h, Rad Tech & Vent Tech investigate and take corrective action when reasonably practicable. If condition persists > 6 h, normal operations cease, rope off area, post airborne radiation sign and radiation work permit required. Notify as per 2.4 and Mine General Foreman and Senior Coordinator, Radiation Safety or designates (after 6 h problem).
	0.51	Amber/	1. Investigate cause and take corrective action when
	to 1.8	Red	 reasonably practicable. 2 If condition persists > 1 h, Rad Tech & Vent Tech investigate and take corrective action when reasonably practicable. 3 If condition persists > 2 h, normal operations cease, rope off area, post airborne radiation sign and radiation work permit required. 4 Notify as per 3.4 and Mine Manager and the Manager of Regulatory Compliance, or designates, immediately with follow-up in writing (after 2 h problem).
5.	1,01 to 2.0	Red or Red with Strobing White	 Leave area immediately. Rope off area and post airborne radiation warning. Radiation work permit required. Rad Tech and Vent Tech are called immediately to investigate and correct. Notify as per 4.4 and General Manager, or designate, immediately with follow-up in writing.
6.	> 2.8	Red or Red with Strobing White	 As per 5.1 to 5.4. Notify as per 5.5, and Senior Health Physicist (Corporate), CMSC, and Sask, Labour of the occurrence within 72 hours and in the monthly monitoring report.

88

July 17, 2009

www.radiationsafety.ca

Page 87 of 108

©2009 RADIATION SAFETY INSTITUTE OF CANADA


	the second s	adioactive Dust
No,	LLRD Ran	
1.	≤ 0.25 DAC*	1. Continue routine monitoring.
2,	> 0.25 to 0.50 DAC*	 Investigate to determine cause and take corrective action when reasonably practicable. On second occurrence in the quarter for the same job group, reassess adequacy of sampling frequency for the affected job group. Notify Area Foreman and Radiation Specialist or designates.
З.	> 0.50 to 1.0 DAC*	 Investigate as soon as possible to determine cause and take corrective action when reasonably practicable. Take engineering sample(s) to assess effectiveness of corrective actions. Reassess adequacy of sampling frequency for the affected job group. Notify as per 2.3 and area General Foreman and Sr. Coordinator, Radiation Safety or designate.
4	> 1.0 to 2.0 DAC*	 Investigate as soon as possible to determine cause and take corrective action when reasonably practicable. Take engineering sample(s) to assess effectiveness of corrective actions. Control access and post signs, if applicable, and require respiratory protection until the problem has been corrected. Readiation work permit required. Reassess adequacy of sampling frequency for the affected job group. Notify as per 3.4 and Mine Manager and the Manager, Regulatory Compliance, or designates, immediately with follow- up in writing.
5.	> 2.0 DAC*	 As per 4.1 to 4.4 Increase the sampling frequency for the affected job group. Notify as per 4.6, and the General Manager, or designate, immediately, with follow-up in writing. Notify the Senior Health Physicist (Corporate), CNSC, and Sask. Labour of the occurrence within 72 hours and in the monthly monitoring report.

July 17, 2009

www.radiationsafety.ca



Radiation Safety Institute of Canada Miner with PAD dosimeter on belt: for legal dosimetry of exposure to radon progeny and long-lived radioactive dust (LLRD) -- Photo courtesy of Cameco Corporation




www.radiationsafety.ca

Page 89 of 108







Radiation impact of radon progeny: Alpha track image from PAD dosimeter Radiation Safety Institute of Canada, National Laboratories, Saskatoon

www.radiationsafety.ca

Page 90 of 108


©2009 RADIATION SAFETY INSTITUTE OF CANADA

All Rights Reserved



Page 91 of 108





Radon progeny and LLRD dosimetry service: preparing to count LLRD also collected by PAD dosimeters -Radiation Safety Institute of Canada, National Laboratories, Saskatoon

www.radiationsafety.ca

Page 92 of 108

ca



Example: Regulations in practice – Action plans

Good Science in Plain Language*

3.5 Radon Gas

No.	Radon Gas Range	Protective Actions
1.	< 3,000 Bq/m ³	1. Routine monitoring.
2.	3,000 to < 20,000 Bq/m ³	 Investigate cause and take corrective action when reasonably practicable. Rope off area and post airborne radiation warning. Radiation work permit required. Notify Mine Foremar and Radiation Specialist or designates.
3.	20,000 to < 60,000 Bg/m ²	 As per 3.1 and 3.3. Limit time in the area to two working days/wk. Notify Mine General Foreman and Senior Coordinator, Radiation Safety or designates.
	> 60,000 Bq/mª	 As per 3.1 and 3.3. Supplied Air or Self-Contained Breathing Apparatus required to carry out corrective action. Notify the General and Mine Manager and the Manager, Regulatory Compliance or designates, immediately, with follow-up in writing. Notify the Senior Health Physicist (Corporate), CNSC, and Sask. Labour of the occurrence within 72 hours and in the monthly monitoring report.

Page 93 of 108

94



Session 8 Contamination Controls

PROTECTING THE MINE WORKER - AND HIS OR HER FAMILY -FROM CONTAMINATION BY RADIOACTIVE MATERIALS

EXAMPLE OF PRACTICAL CONTROL MEASURES

www.radiationsafety.ca

July 17, 2009

Page 94 of 108

95



Good Science in Plain Language®

Purpose of Controls

- To prevent possible harm from radioactive materials to:
 - Yourself
 - Your fellow workers
 - Your family
 - Your community and the public

How can harm be caused?

- To yourself: by accidental eating of radioactive materials with your food and drink or while smoking
- To your fellow workers: by accidental contamination of their food, clothing, living quarters
- To your family: by accidental contamination of your living quarters and your home
- To your community and the public: by accidental contamination of homes , buildings and public spaces

July 17, 2009

www.radiationsafety.ca

96



Good Science in Plain Language*

"ALARA" Principle again!

- Internationally accepted principle for practical control of exposure to radiation
- Applies to workplace radiation safety
- "ALARA" means:
 - Workplace exposure is to be "as low as reasonably achievable"
 - Other factors
- Intention is to minimize exposure in practical way
- Not intended to remove all possible radiation exposure from the workplace

July 17, 2009

www.radiationsafety.ca

97



Good Science in Plain Language"

Primary focus of Mine Controls

Prevent contamination of Clean Areas

by radioactive materials from *Radiation Areas*

Clean Areas of mine site

- Offices
- Living quarters and eating areas
- Coffee rooms

Radiation Areas

- Mine workings
- Mill workings
- Machinery and mechanical
- Etc.

July 17, 2009

www.radiationsafety.ca

98



Good Science in Plain Language"

Preventing Contamination

Radiation Areas of uranium mine:

- 1. Protective clothing must be worn
 - Supplied by company, including coveralls, hard hats, rubber gloves, tyvecs, booties
- 2. Smoking, chewing tobacco, eating:
 - In designated areas only
 - Advice: always wash hands thoroughly to avoid ingesting radioactive ore and dust
- 3. Dust control measures:
 - Water hoses, atomizers, scrubbers: use is required

July 17, 2009

www.radiationsafety.ca

99



Good Science in Plain Language*

Moving to Clean Areas from Dirty Areas

"Dirty" facility:

- Changing clothes, storage of dirty work clothes, hard hats and boots
- Removal of rubber gloves, tyvecs and booties
- Showers required before leaving "dirty" facility

Clean facility:

Storage of and change into street clothes

Laundry:

- All protective clothing washed daily by company staff
- Dirty work clothes not permitted in mining camp
- Radiation monitoring of protective clothing for removable and fixed radioactive contamination
- If contaminated clothing cannot be cleaned, it is removed as radioactive waste

Radiation safety monitoring:

Periodic radiation scans of *Clean Areas* to ensure they are free of contamination

July 17, 2009

www.radiationsafety.ca



Good Science in Plain Language"

Contamination of a Clean Area ! Action!

Supervisor take charge!

Identify the source:

• Where is the radioactive contamination coming from?

Prevent:

- Further entry of radioactive materials into the Clean Area (e.g. barricade).
 Stop:
- Stop traffic of people and equipment through contaminated area to prevent spread of contamination in the area and beyond.

101

July 17, 2009

www.radiationsafety.ca



Good Science in Plain Language*



Wash: Wash radioactive material (if possible) into nearby sumps using water hoses, scrub brushes, brooms or rags, as necessary.

Wipe: Wipe outer surfaces of contaminated articles with rags to remove surface contamination.

Clean interiors: Disassemble contaminated articles to remove any and all radioactive material inside.

Solvents: Use solvents, as necessary, to dissolve contaminated materials.

Vacuum cleaner: Use vacuum cleaner to collect dry materials.

Disposal of cleaning materials: Decontaminate and scan cleaning materials; where decontamination is not possible, dispose of rags, brushes, etc as radioactive waste.

Confirmation: On completion of clean-up, contact Radiation Protection staff to confirm that all contamination has been removed.

102

July 17, 2009

www.radiationsafety.ca



Good Science in Plain Language*

Mine Contamination Control Zones

Level 1 control zone:

 Designated work place areas where the use and storage of radioactive material is *not permitted*, and where radioactive contamination (if any) shall be the lowest.

Level 2 control zone:

 Designated work place areas where radioactive material is used and stored, and where *moderate radioactive contamination* is anticipated and controlled accordingly.

Level 3 control zone:

Designated work place areas where radioactive material is used and stored, where radioactive contamination controls are subject to the operational ambient radiation backgrounds, and where Nuclear Energy Workers (NEW) can access without a special authorization.

Level 4 control zone:

Designated work place areas where radioactive material is used and stored, where radioactive contamination controls are subject to the operational ambient radiation backgrounds, and where *NEW access may be subject to the "Work Stay Permit"*

103

July 17, 2009

www.radiationsafety.ca



Good Science in Plain Language*

Protecting workers from radioactive dusts Respirators

- Used to keep the radiation doses of mineworkers "as low as reasonably achievable" (ALARA).
- Primarily to protect workers from breathing in radioactive dusts in areas of the mine and mill where the potential for dust contamination is significant.
- Airborne and surface dust sampling by mine Radiation Protection staff determines when respirators will be used.
- For example:
 - Respirators are routinely used in the calcining and packaging enclosures.
 - Respirators may also be required for specific tasks, e.g. changing filters in the HVAC system (heating, ventilation, air conditioning system).

July 17, 2009

www.radiationsafety.ca

104



Page 104 of 108



Good Science in Plain Language*

Tag System

Responsibility:

 Radiation Protection staff of the mining company must check all known and suspected contaminated materials before they are taken off the mine site

Green Tag:

• Articles and equipment that are checked for contamination and cleared for removal from the mine site

Yellow Tag – special conditions:

- Articles and equipment that do not meet Green Tag criteria, but that must be sent off-site to another company mine site or for repairs
- **Required**: Signed approvals and recorded conditions for removal

No Green Tag:

- Items which have no suspicion of being contaminated do not require Green Tags.
- Radiation Protection staff will exclude articles from the off-site requirement for Green Tags based on their knowledge of where the article came from and what it was used for.

106

July 17, 2009

www.radiationsafety.ca



Good Science in Plain Language"

Failure to Control

Canadian uranium mines must ensure that articles and equipment of any kind contaminated by radioactive material are *not removed from mine sites*. Failure has consequences.

For the Company

- Severe fines and financial penalties
- Suspension by the national regulator (Canadian Nuclear Safety Commission) of the mine's operating license
- Difficulties in the company's relationship with federal and provincial regulators
- Public and political difficulties

For the public

- Potential harm to public health and the environment
- Renewed concern about uranium mining industry

For workers

- Disciplinary action.
- Potential harm to family and community

107

July 17, 2009

www.radiationsafety.ca





What should the next step be for African nations to protect mine workers from radiation exposure? And the next step after that?



July 17, 2009

www.radiationsafety.ca

Page 107 of 108

108

W W W . R A D I A T I O N S A F E T Y . C A

Thank you ! — it was an honour and a pleasure to be with you!



President





RADIATION SAFETY INSTITUTE OF CANADA

GOOD SCIENCE IN PLAIN LANGUAGE"